## **<b>&TDK** SMD / SMT Inductors (Coils) NLV32T-101J-PF

RoHS Reach Halogen Free

Applications	Commercial Grade	
Feature	No Directivity No Directivity Wire Wound Ferrite Core Ferrite Core	
Series   Type	NLV32-PF	
Status	Production (Not Recommended for New Design) Recommended Alternate Part No. : <u>NLV32T-101J-EF</u> (Interchangeability is not guaranteed.)	
Brand	ТДК	-

2	Size
Length(L)	3.20mm ±0.20mm
Width(W)	2.50mm ±0.20mm
Thickness   Height	2.20mm ±0.20mm
Recommended Land Pattern (A)	1.20mm Nom.
Recommended Land Pattern (B)	2.00mm Nom.
Recommended Land Pattern (C)	2.00mm Nom.

Electrical Characteristics				
Inductance	100 $\mu$ H ±5% at 796kHz			
Rated Current	40mA			
DC Resistance [Typ.]				
DC Resistance [Max.]	10Ω			
Self Resonant Frequency [Min.]	10MHz			
Self Resonant Frequency [Typ.]				
Q [Min.]	20 at 796kHz			
Q [Typ.]				

Other		
Operating Temp. Range (Including Self-Temp. Rise)	-40 to 105°C	
	Wave (Flow)	
Soldering Method	Reflow	
	Iron Soldering	
AEC-Q200	NO	
Packing	Embossed (Plastic)Taping [180mm Reel]	
Package Quantity	2000pcs	
Weight	0.05g	

! Images are for reference only and show exemplary products. ! This PDF document was created based on the data listed on the TDK Corporation website.

! All specifications are subject to change without notice.

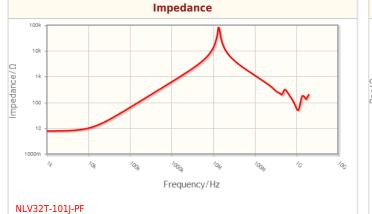
Copyright(c) TDK Corporation. All rights reserved.

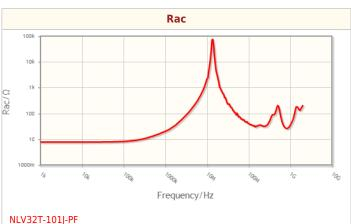
~G

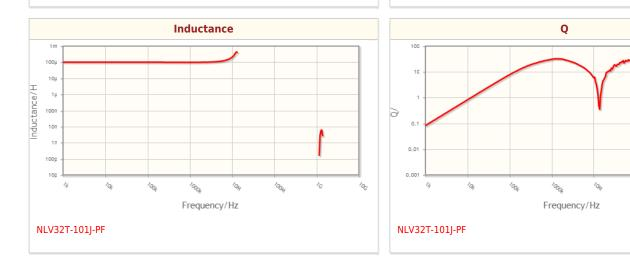
1.00m

'n,

## Characteristic Graphs(This is reference data, and does not guarantee the products characteristics.)







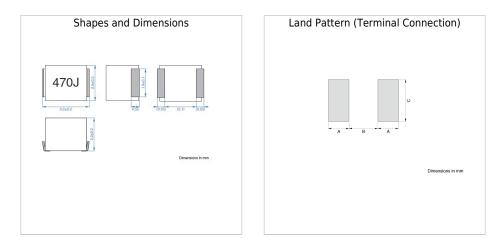
! Images are for reference only and show exemplary products.

! This PDF document was created based on the data listed on the TDK Corporation website.

! All specifications are subject to change without notice.

RoHS Reach Halogen Free

## Associated Images



! Images are for reference only and show exemplary products.

! This PDF document was created based on the data listed on the TDK Corporation website.

! All specifications are subject to change without notice.